

Welcome

Make you feel like home

Homestay Management by Antlerzone

House Rules





Unreturned Access Card/Car Tag

RM200 penalty for not returning key/access card/car tag after check-out.



Early Check-in/Late Check-out

Please inform us in advance for early check-in or late check-out. Early check-in & Check-out subject to availability.



Guest Responsibility

Guests are responsible for all items in the premises. Any damage or loss will be charged based on the price list.



Check-in Information

Check-in from 4:00 pm to 10:30 pm for assistance during your arrival.



Party Policy

Notify beforehand. RM500 fee + penalty for undisclosed parties.



Prohibition of Illegal Activities

Engaging in illegal activities in the unit is strictly prohibited. Any such activities will be reported to the police



Check-out Time

Check-out before 11:00am to avoid extra charges for room preparation.



Number of Guests

Provide accurate guest count during booking/payment. Extra guests incur RM50/pax charge.



Guest Responsibility – Belongings

We are not responsible for any forgotten belongings. Please ensure you check thoroughly before checking out.



Quiet Hours

Quiet hours start at 10 pm. Please respect the peace and quiet for all guests.



No Pets Allowed

Pets are prohibited in our high-rise units. Penalties and summonses will be enforced as per management guidelines.



No Smoking Policy

Strict no-smoking policy inside the unit. RM500 penalty for smoking. Smoking allowed on balcony with closed glass door.



Restricted Fruits

Durians, mangosteens, and dragon fruits are not allowed inside the homestay.



Twin Galaxy

Unit Number: D-16-07


Facility Floor: Level 8

Parking Lot: Level 6A-30










把车停在这里,然后去信箱拿钥匙 Park your car here,then go mailbox collect key



(5)

向保安登记 Register with security guard



请保安帮忙开门 Ask security guard help open the door





Mailbox area



f 前往最后一排 Go to last row



信箱就在此处 Mailbox is over here



D-16-07 利用密码打开信箱锁 D-16-07 Use the password given by customer service to open the lock




进入居民停车场 Drive in to the residents car park



扫描门禁卡进入停车场 Scan the access card to go in the residents car park

13



进入停车场后向右转去到L2B After go in the residents car park,turn right to L2B





然后直走到尽头转左去L3A Drive through then turn left to L3A





18 直走转 Drive th

直走转左前往L3B Drive through then turn left to L3B




Drive through then turn left to L4A



直走到尽头转左 Drive through then turn left




直走转左 Drive through then turn left



直走转左前往L4B Drive through then turn left to L4B






直走到尽头转左 Drive through then turn left



25

直走转左 Drive through then turn left



26


直走转左前往L5B Drive through then turn left to L5B



Drive through then turn left




直走转左 Drive through then turn left



直走转左 Drive thro

且是授任 Drive through then turn left




直走 Drive

直走 Drive through



转右 Turn right



停车位就在着 Parking lot is over here




停车位就在着 L6-30 Parking lot is over here L6-30



将车停在格子里 L6-30 Park your car at L6-30



上楼前往Block D的大厅 Go upstairs to lift lobby block D




前往Block D的大厅 Go through lift lobby block D



Block D大厅 **Lift lobby block D**



扫描门禁卡进入 Scan the access card to enter



扫描门禁卡并按楼层16 Scan the access card and press level 16



出电梯后寻找单位16-07 Find unit **16-07**



单位16-07 Unit **16-07**





利用钥匙打开铁门 Use the key to open the grill door





Thank You

Enjoy every moment of your vacation!

Homestay Management by Antlerzone